

PacificSource - Columbia Gorge

CAHPS® 5.0

Child Medicaid with Chronic Condition Summary Report

June 2018



3975 Research Park Drive Ann Arbor, MI 48108

PacificSource - Columbia Gorge

CAHPS® 5.0 Child Medicaid with Chronic Condition Summary Report

June 2018

Introduction. Results from fielding the CAHPS® 5.0 Survey for PacificSource - Columbia Gorge (PSG) provide a comprehensive tool for assessing consumers' experiences with the Coordinated Care Organization (CCO). This report is designed to allow the CCO to look at summaries of members' experiences, using two types of presentation. First, this executive summary presents a brief description of the survey methodology, a graphic presentation of key results for rating questions and composites, and a sample disposition. Second, member responses are presented by question, including information about the response options used for scoring achievements. Appendices at the end of the report include a copy of the questionnaire and member responses to custom questions.

Assessing consumers' experience in this report is accomplished with the use of achievement scores and composite scores. Member responses to survey questions are summarized as achievement scores. Responses indicating a positive experience are labeled as achievements, and an achievement score is computed equal to the proportion of responses qualifying as achievements. The lower the achievement score, the greater the need for the CCO to improve. Composite scores are built from achievements for groups of survey items that make up broad domains of members' experience: Getting Needed Care, Getting Care Quickly, How Well Doctors Communicate, Customer Service, Shared Decision Making, Access to Specialized Services, Family-Centered Care: Personal Doctor Who Knows Child, and Coordination of Care.

Results. This report summarizes the findings of the child Medicaid with chronic conditions 5.0 CAHPS survey conducted for PSG. The survey instrument was comprised of the standard child Medicaid questions, with the addition of the Children with Chronic Conditions (CCC) measurement set and custom questions. Attempts were made to survey 450 member households from a population likely to have a child with a chronic condition. Member households were contacted by mail and telephone during the period January 9, 2018 through April 9, 2018, using a mixed-mode procedure. The survey procedure and standard questionnaire were developed jointly by the Agency for Healthcare Research and Quality and the National Committee for Quality Assurance (NCQA).

The survey drew as potential respondents the parents or caretakers of children under the age of 18 who were continuously enrolled in PSG for at least 6 months as of November 30, 2017, with no more than one enrollment gap of 45 days or less. From this sample frame, a random sample of 450 was drawn of children likely to have a chronic condition, based on claims or care encounters that met specific diagnostic or service criteria. The survey was offered in English and Spanish.

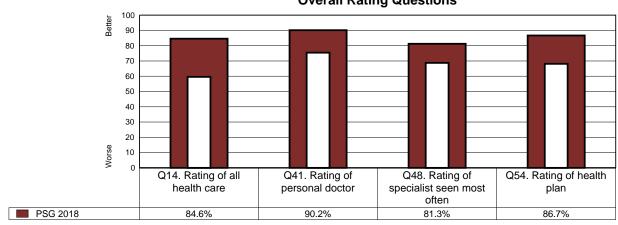
Questionnaires were considered complete if respondents did not answer "No" to Q1 and provided valid responses to at least three out of five key questions throughout the questionnaire, as per NCQA's completeness requirements. The questions required for completeness are Q3, Q30, Q45, Q49, and Q54. Complete interviews were obtained from 139 PSG members, and the response rate was 31.1%.

Copyright Notice: DataStat has created the format and organization of this report and retains that as its sole property, holds the copyright on that portion of the report and conveys no interest in that portion of the report. Users of this report expressly agree not to copy or otherwise disseminate the format or organization which are DataStat's sole property without DataStat's written permission.

CAHPS® is a registered trademark of the Agency for Healthcare Research and Quality (AHRQ).

SUMMARY OF OVERALL RATING QUESTIONS

Four rating guestions assess overall consumer satisfaction with health care, personal doctor, specialist seen most often, and health plan. Response options for overall rating questions range from 0 (worst) to 10 (best). In the table below, ratings of "8," "9," or "10" are considered achievements, and the achievement score is presented as the proportion of members whose response was an achievement. Alternate achievement scores are presented as hollow bars, showing only the response options "9" and "10" as achievements.

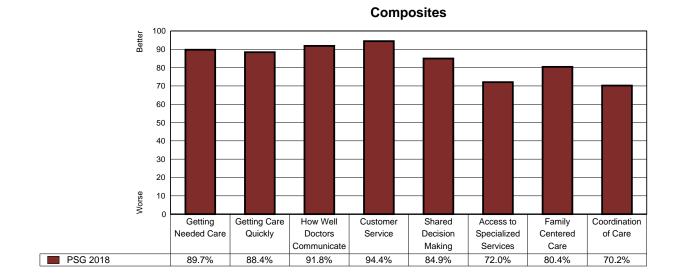


Overall Rating Questions

Note: Hollow portion of bar represents proportions giving a response of 9 or 10.

SUMMARY OF COMPOSITES

A composite score is calculated for each of eight domains of member experience: Getting Needed Care, Getting Care Quickly, How Well Doctors Communicate, Customer Service, Shared Decision Making, Access to Specialized Services, Family-Centered Care: Personal Doctor Who Knows Child, and Coordination of Care. The composite scores provide a summary assessment of how the CCO performed across the domain. In the table below, proportions of positive responses are reported as achievement scores. A response of "Yes" is considered an achievement for the Shared Decision Making, Family-Centered Care: Personal Doctor Who Knows Child, and Coordination of Care composites. For all other composites, responses of "Usually" or "Always" are considered achievements.



Sample Disposition

	PSG 2018
First mailing - sent	450
*First mailing - usable survey returned	63
Second mailing - sent	394
*Second mailing - usable survey returned	25
*Phone - usable surveys	51
Total - usable surveys	139
†Ineligible: According to population criteria‡	3
†Ineligible: Language barrier	0
†Ineligible: Deceased	0
Bad address and bad phone number	7
Refusal	21
Incomplete survey - mail or phone	8
Nonresponse - Unavailable by mail AND phone	272
Adjusted Response Rate	31.1%

*Included in response rate numerator

†Excluded from adjusted response rate denominator

‡Population criteria: The designated respondent must be enrolled in the health plan and meet the age requirements of the survey methodology.

Note: Adjusted Response Rate = Total Usable Surveys / Total Eligible Cases

Q1. Our records show that your child is now in the Oregon Health Plan. Is that right?

	PSG 2018	
	Ν	%
Yes	138	100.0%
No	0	0.0%
Total	138	100.0%
Not Answered	1	

Your Child's Health Care in the Last 6 Months

Q3. In the last 6 months, did your child have an illness, injury, or condition that needed care right away in a clinic, emergency room, or doctor's office?

	P	PSG 2018	
	N	%	
Yes	45	32.6%	
No	93	67.4%	
Total	138	100.0%	
Not Answered	1		

Q4. In the last 6 months, when your child needed care right away, how often did your child get care as soon as he or she needed?

	PSG 2	PSG 2018	
	N	%	
Never	0	0.0%	
Sometimes	3	7.0%	
O Usually	14	32.6%	
Always	26	60.5%	
Total	43	100.0%	
Not Answered	2		
Reporting Category	Getting Ca	Getting Care Quickly	
Achievement Score	93.0	93.0%	

Q5. In the last 6 months, did you make any appointments for a check-up or routine care for your child at a doctor's office or clinic?

	P	SG 2018
	N	%
Yes	99	9 73.3%
No	36	6 26.7%
Total	135	5 100.0%
Not Answered	4	1

Your Child's Health Care in the Last 6 Months (continued)

Q6. In the last 6 months, when you made an appointment for a check-up or routine care for your child at a doctor's office or clinic, how often did you get an appointment as soon as your child needed?

	PSG	PSG 2018		
	N	%		
Never	0	0.0%		
Sometimes	10	11.1%		
O Usually	35	38.9%		
Always	45	50.0%		
Total	90	100.0%		
Not Answered	9			
Reporting Category	Getting C	Getting Care Quickly		
Achievement Score	88	88.9%		

Q7. In the last 6 months, not counting the times your child went to an emergency room, how many times did he or she go to a doctor's office or clinic to get health care?

	PSG 2	2018
	N	%
None	28	20.4%
1 time	40	29.2%
2	29	21.2%
3	18	13.1%
4	7	5.1%
5 to 9	13	9.5%
10 or more times	2	1.5%
Total	137	100.0%
Not Answered	2	

Q8. In the last 6 months, did you and your child's doctor or other health provider talk about specific things you could do to prevent illness in your child?

	PSC	G 2018	
	N	%	
• Yes	70	66.7%	
● No	35	33.3%	
Total	105	100.0%	
Not Answered	4		
Reporting Category	Single Items		
Achievement Score	66	66.7%	

Your Child's Health Care in the Last 6 Months (continued)

Q9. In the last 6 months, how often did you have your questions answered by your child's doctor or other health providers?

	PS	PSG 2018		
	N	%		
Never	4	3.8%		
Sometimes	7	6.7%		
● Usually	31	29.8%		
● Always	62	59.6%		
Total	104	100.0%		
Not Answered	5			
Reporting Category	Sir	Single Items		
Achievement Score		89.4%		

Q10. In the last 6 months, did you and your child's doctor or other health provider talk about starting or stopping a prescription medicine for your child?

	P	SG 2018
	N	%
Yes	3	1 29.8%
No	73	3 70.2%
Total	104	100.0%
Not Answered	Ę	5

Q11. Did you and a doctor or other health provider talk about the reasons you might want your child to take a medicine?

		PSG 2018	
	1	١	%
● Yes		28	90.3%
● No		3	9.7%
Total		31	100.0%
Not Answered		0	
Reporting Category	Sha	Shared Decision Making	
Achievement Score		90.3%	

Your Child's Health Care in the Last 6 Months (continued)

Q12. Did you and a doctor or other health provider talk about the reasons you might not want your child to take a medicine?

		PSG 2018		
		N	%	
• Yes		22	71.0%	
● No		9	29.0%	
Total		31	100.0%	
Not Answered		0		
Reporting Category	S	Shared Decision Making		
Achievement Score		71.0%		

Q13. When you talked about your child starting or stopping a prescription medicine, did a doctor or other health provider ask you what you thought was best for your child?

	PSG 2018	
	Ν	%
• Yes	28	93.3%
No	2	6.7%
Total	30	100.0%
Not Answered	1	
Reporting Category	Shared Decision Making	
Achievement Score	93.3%	

Q14. Using any number from 0 to 10, where 0 is the worst health care possible and 10 is the best health care possible, what number would you use to rate all your child's health care in the last 6 months?

	PSG 2	PSG 2018	
	N	%	
Worst health care possible	1	1.0%	
1	0	0.0%	
2	0	0.0%	
3	0	0.0%	
4	3	2.9%	
5	0	0.0%	
6	0	0.0%	
7	12	11.5%	
8	26	25.0%	
9	25	24.0%	
Best health care possible	37	35.6%	
Total	104	100.0%	
Not Answered	5		
Reporting Category	Ratir	Ratings	
Rating (8, 9 and 10)	84.6	84.6%	

O Response scored as: Achievement Room for improvement

Your Child's Health Care in the Last 6 Months (continued)

Q15. In the last 6 months, how often was it easy to get the care, tests, or treatment your child needed?

	Г	PSG 2018	
		N	%
• Never		1	1.0%
Sometimes		9	8.6%
● Usually		45	42.9%
Always		50	47.6%
Total		105	100.0%
Not Answered		4	
Reporting Category		Getting Needed Care	
Achievement Score		90.5%	

Q16. Is your child now enrolled in any kind of school or daycare?

	PSG 2018	
	N	%
Yes	116	84.1%
No	22	15.9%
Total	138	100.0%
Not Answered	1	

Q17. In the last 6 months, did you need your child's doctor or other health provider to contact a school or daycare center about your child's health or health care?

	P	PSG 2018	
	N	%	
Yes	19	17.8%	
No	88	82.2%	
Total	107	100.0%	
Not Answered	9		

Q18. In the last 6 months, did you get the help you needed from your child's doctor or other health provider in contacting your child's school or daycare?

	Г	PSG 2018	
		N	%
• Yes		16	84.2%
● No		3	15.8%
Total		19 100.0%	
Not Answered		0	
Reporting Category		Coordination of Care	
Achievement Score		84.2%	

Specialized Services

Q19. Special medical equipment or devices include a walker, wheelchair, nebulizer, feeding tubes, or oxygen equipment. In the last 6 months, did you get or try to get any special medical equipment or devices for your child?

	PSG	PSG 2018	
	N	%	
Yes	6	4.4%	
No	129	95.6%	
Total	135	100.0%	
Not Answered	4		

Q20. In the last 6 months, how often was it easy to get special medical equipment or devices for your child?

		PSG 2018	
		N	%
Never		1	16.7%
Sometimes		1	16.7%
● Usually		1	16.7%
Always		3	50.0%
Total		6	100.0%
Not Answered		0	
Reporting Category	Aco	ess to Specia	alized Services
Achievement Score		66.7	7%

Q21. Did anyone from your child's health plan, doctor's office, or clinic help you get special medical equipment or devices for your child?

		PSG 2018	
		Ν	%
• Yes		6	100.0%
No		0	0.0%
Total		6	100.0%
Not Answer	ed	0	
Reporting (Category	Single Items	
Achievemer	t Score	100.0%	

Q22. In the last 6 months, did you get or try to get special therapy such as physical, occupational, or speech therapy for your child?

	P	SG 2018
	N	%
Yes	36	26.3%
No	101	73.7%
Total	137	100.0%
Not Answered	2	

Specialized Services (continued)

Q23. In the last 6 months, how often was it easy to get this therapy for your child?

	Г	PSG 2018	
		N %	
• Never		1	2.9%
Sometimes		9	26.5%
O Usually		8	23.5%
Always		16 47.1%	
Total		34	100.0%
Not Answered		2	
Reporting Category	ŀ	Access to Specialized Services	
Achievement Score		70.6%	

Q24. Did anyone from your child's health plan, doctor's office, or clinic help you get this therapy for your child?

	PSG 2	2018
	N	%
Yes	25	71.4%
No	10	28.6%
Total	35	100.0%
Not Answered	1	
Reporting Category	Single Items	
Achievement Score	71.4%	

Q25. In the last 6 months, did you get or try to get treatment or counseling for your child for an emotional, developmental, or behavioral problem?

	Г	PSG 2018	
		N	%
Yes		38	28.1%
No		97	71.9%
Total		135	100.0%
Not Answered		4	

O Response scored as: Achievement Room for improvement

Specialized Services (continued)

Q26. In the last 6 months, how often was it easy to get this treatment or counseling for your child?

	Г	PSG 2018	
		N	%
• Never		1	2.8%
Sometimes		10	27.8%
O Usually		12	33.3%
Always		13	36.1%
Total		36	100.0%
Not Answered		2	
Reporting Category	Ac	Access to Specialized Services	
Achievement Score		69.4%	

Q27. Did anyone from your child's health plan, doctor's office, or clinic help you get this treatment or counseling for your child?

	PSG 2	2018	
	N	%	
● Yes	24	66.7%	
● No	12	33.3%	
Total	36	100.0%	
Not Answered	2		
Reporting Category	Single Items		
Achievement Score	66.7	66.7%	

Q28. In the last 6 months, did your child get care from more than one kind of health care provider or use more than one kind of health care service?

	PS	G 2018
	N	%
Yes	44	32.8%
No	90	67.2%
Total	134	100.0%
Not Answered	5	

Q29. In the last 6 months, did anyone from your child's health plan, doctor's office, or clinic help coordinate your child's care among these different providers or services?

	PSG 2018	
	Ν	%
Yes	28	65.1%
● No	15	34.9%
Total	43	100.0%
Not Answered	1	
Reporting Category	Coordination of Care	
Achievement Score	65.1%	

Your Child's Personal Doctor

Q30. A personal doctor is the one your child would see if he or she needs a checkup, has a health problem or gets sick or hurt. Does your child have a personal doctor?

	Г	PSG 2018	
		N	%
Yes		126	92.0%
No		11	8.0%
Total		137	100.0%
Not Answered		2	

Q31. In the last 6 months, how many times did your child visit his or her personal doctor for care?

	F	PSG 2018
	N	%
None	2	6 21.5%
1 time	4	5 37.2%
2	2	8 23.1%
3	1	2 9.9%
4		4 3.3%
5 to 9		5 4.1%
10 or more times		1 0.8%
Total	12	1 100.0%
Not Answered		5

Q32. In the last 6 months, how often did your child's personal doctor explain things about your child's health in a way that was easy to understand?

	PSG 2	2018
	Ν	%
• Never	1	1.1%
Sometimes	6	6.4%
O Usually	10	10.6%
Always	77	81.9%
Total	94	100.0%
Not Answered	1	
Reporting Category	Communication	
Achievement Score	92.6%	

Your Child's Personal Doctor (continued)

Q33. In the last 6 months, how often did your child's personal doctor listen carefully to you?

	ſ	PSG 2018	
		N	%
• Never		1	1.1%
Sometimes		6	6.3%
• Usually		10	10.5%
Always		78	82.1%
Total		95	100.0%
Not Answered		0	
Reporting Category		Communication	
Achievement Score		92.6%	

Q34. In the last 6 months, how often did your child's personal doctor show respect for what you had to say?

	PS	PSG 2018	
	N	%	
Never	0	0.0%	
Sometimes	4	4.2%	
O Usually	11	11.6%	
Always	80	84.2%	
Total	95	100.0%	
Not Answered	0		
Reporting Category	Comm	Communication	
Achievement Score	9	95.8%	

Q35. Is your child able to talk with doctors about his or her health care?

	PS	G 2018
	N	%
Yes	66	71.0%
No	27	29.0%
Total	93	100.0%
Not Answered	2	

Your Child's Personal Doctor (continued)

Q36. In the last 6 months, how often did your child's personal doctor explain things in a way that was easy for your child to understand?

	PSG 2	PSG 2018	
	N	%	
Never	0	0.0%	
● Sometimes	1	1.5%	
● Usually	18	27.7%	
Always	46	70.8%	
Total	65	100.0%	
Not Answered	1		
Reporting Category	Single Items		
Achievement Score	98.5%		

Q37. In the last 6 months, how often did your child's personal doctor spend enough time with your child?

	PSG 2	2018
	Ν	%
Never	1	1.1%
Sometimes	12	12.8%
O Usually	25	26.6%
Always	56	59.6%
Total	94	100.0%
Not Answered	1	
Reporting Category	Communication	
Achievement Score	86.2%	

Q38. In the last 6 months, did your child's personal doctor talk with you about how your child is feeling, growing, or behaving?

	PSG 2018	
	N	%
• Yes	74	79.6%
● No	19	20.4%
Total	93	100.0%
Not Answered	2	
Reporting Category	Family Centered Care	
Achievement Score	79.6%	

Q39. In the last 6 months, did your child get care from a doctor or other health provider besides his or her personal doctor?

	Г	PSG 2018	
		N	%
Yes		49	51.6%
No		46	48.4%
Total		95	100.0%
Not Answered		0	

O Response scored as: Achievement Room for improvement

Your Child's Personal Doctor (continued)

Q40. In the last 6 months, how often did your child's personal doctor seem informed and up-to-date about the care your child got from these doctors or other health providers?

	PSG 2	2018
	N	%
Never	1	2.1%
Sometimes	7	14.6%
● Usually	13	27.1%
Always	27	56.3%
Total	48	100.0%
Not Answered	1	
Reporting Category	Single	Items
Achievement Score	83.3	3%

Q41. Using any number from 0 to 10, where 0 is the worst personal doctor possible and 10 is the best personal doctor possible, what number would you use to rate your child's personal doctor?

	PSG 2018	
	N	%
Worst personal doctor possible	0	0.0%
1	0	0.0%
2	0	0.0%
3	0	0.0%
4	3	2.5%
5	2	1.6%
6	3	2.5%
7	4	3.3%
8	18	14.8%
9	27	22.1%
Best personal doctor possible	65	53.3%
Total	122	100.0%
Not Answered	4	
Reporting Category	Ratings	
Rating (8, 9 and 10)	90.2	.%

Q42. Does your child have any medical, behavioral, or other health conditions that have lasted for more than 3 months?

	P	PSG 2018	
	Ν	%	
Yes	50	41.0%	
No	72	59.0%	
Total	122	100.0%	
Not Answered	4		

Your Child's Personal Doctor (continued)

Q43. Does your child's personal doctor understand how these medical, behavioral, or other health conditions affect your child's day-to-day life?

	Г	PSG 2018	
		N	%
• Yes		42	87.5%
● No		6	12.5%
Total		48	100.0%
Not Answered		2	
Reporting Category		Family Centered Care	
Achievement Score		87.5%	

Q44. Does your child's personal doctor understand how your child's medical, behavioral, or other health conditions affect your family's day-to-day life?

	PSG 2018	
	Ν	%
Ves	41	85.4%
No	7	14.6%
Total	48	100.0%
Not Answered	2	
Reporting Category	Family Centered Care	
Achievement Score	85.4%	

Getting Health Care From Specialists

Q45. Specialists are doctors like surgeons, heart doctors, allergy doctors, skin doctors, and other doctors who specialize in one area of health care. In the last 6 months, did you make any appointments for your child to see a specialist?

	PSG 2018	
	Ν	%
Yes	36	26.5%
No	100	73.5%
Total	136	100.0%
Not Answered	3	

O Response scored as: Achievement Room for improvement

Getting Health Care From Specialists (continued)

Q46. In the last 6 months, how often did you get an appointment for your child to see a specialist as soon as you needed?

	PSG 2	2018	
	N	%	
• Never	2	5.7%	
● Sometimes	6	17.1%	
Usually	12	34.3%	
Always	15	42.9%	
Total	35	100.0%	
Not Answered	1		
Reporting Category	Getting Nee	Getting Needed Care	
Achievement Score	77.1	77.1%	

Q47. How many specialists has your child seen in the last 6 months?

	P	SG 2018
	N	%
None		2 5.9%
1 specialist	11	3 52.9%
2	9	26.5%
3	:	2 5.9%
4		2 5.9%
5 or more specialists		1 2.9%
Total	34	1 100.0%
Not Answered		2

Q48. We want to know your rating of the specialist your child saw most often in the last 6 months. Using any number from 0 to 10, where 0 is the worst specialist possible and 10 is the best specialist possible, what number would you use to rate that specialist?

	Г	PSG 2018	
		Ν	%
Worst specialist possible		0	0.0%
1		0	0.0%
2		0	0.0%
3		0	0.0%
4		1	3.1%
5		0	0.0%
6		0	0.0%
7		5	15.6%
8		4	12.5%
9		8	25.0%
Best specialist possible		14	43.8%
Total		32	100.0%
Not Answered		0	
Reporting Category		Ratings	
Rating (8, 9 and 10)		81.3	1%

O **Response scored as:** Achievement **Room** for improvement

Your Child's Health Plan

Q49. In the last 6 months, did you get information or help from customer service at your child's health plan?

	PSG 2018	
	Ν	%
Yes	55	40.1%
No	82	59.9%
Total	137	100.0%
Not Answered	2	

Q50. In the last 6 months, how often did customer service at your child's health plan give you the information or help you needed?

	PSG 2018	
	Ν	%
Never	0	0.0%
Sometimes	5	9.3%
O Usually	15	27.8%
● Always	34	63.0%
Total	54	100.0%
Not Answered	1	
Reporting Category	Customer Service	
Achievement Score	90.7%	

Q51. In the last 6 months, how often did customer service staff at your child's health plan treat you with courtesy and respect?

	PSG 2018	
	N	%
Never	0	0.0%
Sometimes	1	1.9%
● Usually	6	11.3%
● Always	46	86.8%
Total	53	100.0%
Not Answered	2	
Reporting Category	Customer Service	
Achievement Score	98.1%	

Q52. In the last 6 months, did your child's health plan give you any forms to fill out?

	PSG 2	PSG 2018	
	N	%	
Yes	50	37.6%	
No	83	62.4%	
Total	133	100.0%	
Not Answered	6		

Your Child's Health Plan (continued)

PQ53. In the last 6 months, how often were the forms from your child's health plan easy to fill out? [NOTE: Response of 'Always' padded with Q52 = 'No', based on NCQA scoring guidelines.]

	PSG 2	PSG 2018	
	N	%	
Never	1	0.8%	
Sometimes	9	6.9%	
O Usually	21	16.0%	
Always	100	76.3%	
Total	131	100.0%	
Not Answered	2		
Reporting Category	Single	Single Items	
Achievement Score	92.4	92.4%	

Q54. Using any number from 0 to 10, where 0 is the worst health plan possible and 10 is the best health plan possible, what number would you use to rate your child's health plan?

	PSG 2	PSG 2018	
	N	%	
Worst health plan possible	0	0.0%	
D <u>1</u>	0	0.0%	
2	0	0.0%	
3	0	0.0%	
4	2	1.5%	
5	3	2.2%	
6	6	4.4%	
7	7	5.2%	
8	25	18.5%	
9	25	18.5%	
Best health plan possible	67	49.6%	
Total	135	100.0%	
Not Answered	4		
Reporting Category	Ratings		
Rating (8, 9 and 10)	86.7%		

Prescription Medicines

Q55. In the last 6 months, did you get or refill any prescription medicines for your child?

	[PSG 2018	
		Ν	%
Yes		57	41.9%
No		79	58.1%
Total		136	100.0%
Not Answered		3	

Prescription Medicines (continued)

Q56. In the last 6 months, how often was it easy to get prescription medicines for your child through his or her health plan?

	PSG 2018	
	N	%
Never	1	1.8%
• Sometimes	1	1.8%
● Usually	11	19.3%
Always	44	77.2%
Total	57	100.0%
Not Answered	0	
Reporting Category	Single Items	
Achievement Score	96.5%	

Q57. Did anyone from your child's health plan, doctor's office, or clinic help you get your child's prescription medicines?

	PSG 2	PSG 2018	
	N	%	
• Yes	42	76.4%	
No	13	23.6%	
Total	55	100.0%	
Not Answered	2		
Reporting Category	Single Items		
Achievement Score	76.4	76.4%	

About Your Child and You

Q58. In general, how would you rate your child's overall health?

	P	PSG 2018	
	N	%	
Excellent	33	3 23.7%	
Very good	43	3 30.9%	
Good	40	6 33.1%	
Fair	10	6 11.5%	
Poor		1 0.7%	
Total	139	9 100.0%	
Not Answered	(0	
Reporting Category	S	Single Items	
Achievement Score		54.7%	

About Your Child and You (continued)

Q59. In general, how would you rate your child's overall mental or emotional health?

	Г	PSG 2018	
		N	%
• Excellent		39	28.5%
• Very good		33	24.1%
Good		36	26.3%
• Fair		22	16.1%
Poor		7	5.1%
Total		137	100.0%
Not Answered		2	
Reporting Category		Single Items	
Achievement Score		52.6%	

Q60. Does your child currently need or use medicine prescribed by a doctor (other than vitamins)?

		PSG 2018	
	N	%	
Yes		38 27.5%	
No	1	00 72.5%	
Total	1	38 100.0%	
Not Answered		1	

Q61. Is this because of any medical, behavioral, or other health condition?

	PS	G 2018
	N	%
Yes	36	94.7%
No	2	5.3%
Total	38	100.0%
Not Answered	0	

Q62. Is this a condition that has lasted or is expected to last for at least 12 months?

	PSG 2018	
	Ν	%
Yes	31	88.6%
No	4	11.4%
Total	35	100.0%
Not Answered	1	

About Your Child and You (continued)

Q63. Does your child need or use more medical care, more mental health services, or more educational services than is usual for most children of the same age?

	PSG 2018	
	Ν	%
Yes	42	30.7%
No	95	69.3%
Total	137	100.0%
Not Answered	2	

Q64. Is this because of any medical, behavioral, or other health condition?

	P	SG 2018
	N	%
Yes	34	81.0%
No	8	19.0%
Total	42	100.0%
Not Answered	0	

Q65. Is this a condition that has lasted or is expected to last for at least 12 months?

	PSG 2	2018
	Ν	%
Yes	32	97.0%
No	1	3.0%
Total	33	100.0%
Not Answered	1	

Q66. Is your child limited or prevented in any way in his or her ability to do the things most children of the same age can do?

	PSG 2018	
	Ν	%
Yes	29	20.9%
No	110	79.1%
Total	139	100.0%
Not Answered	0	

Q67. Is this because of any medical, behavioral, or other health condition?

	Г	PSG 2018	
		N	%
Yes		25	89.3%
No		3	10.7%
Total		28	100.0%
Not Answered		1	

About Your Child and You (continued)

Q68. Is this a condition that has lasted or is expected to last for at least 12 months?

	PSG 2018	
	N	%
Yes	25	100.0%
No	0	0.0%
Total	25	100.0%
Not Answered	0	

Q69. Does your child need or get special therapy such as physical, occupational, or speech therapy?

	PSG 2018	
	N	%
Yes	36	26.5%
No	100	73.5%
Total	136	100.0%
Not Answered	3	

Q70. Is this because of any medical, behavioral, or other health condition?

	Г	PSG 2018	
		N	%
Yes		21	63.6%
No		12	36.4%
Total		33	100.0%
Not Answered		3	

Q71. Is this a condition that has lasted or is expected to last for at least 12 months?

		PSG 2018	
	N	%	
Yes		20 95.2	
No		1 4.8	
Total		21 100.0	
Not Answered		0	

Q72. Does your child have any kind of emotional, developmental, or behavioral problem for which he or she needs or gets treatment or counseling?

	PS	G 2018
	N	%
Yes	45	32.8%
No	92	67.2%
Total	137	100.0%
Not Answered	2	

About Your Child and You (continued)

Q73. Has this problem lasted or is it expected to last for at least 12 months?

	PSG 2018	
	N	%
Yes	40	93.0%
No	3	7.0%
Total	43	100.0%
Not Answered	2	

NQ74. What is your child's age?

	PSG 2	2018
	N	%
Less than 1 year old	0	0.0%
1 to 2 years old	10	7.2%
3 to 4 years old	14	10.1%
5 to 7 years old	22	15.9%
8 to 10 years old	16	11.6%
11 to 13 years old	27	19.6%
14 to 18 years old	49	35.5%
Total	138	100.0%
Not Answered	1	

Q75. Is your child male or female?

	PSG 2018	
	Ν	%
Male	82	59.0%
Female	57	41.0%
Total	139	100.0%
Not Answered	0	

Q76. Is your child of Hispanic or Latino origin or descent?

		PSG 2018	
	N	I	%
Yes, Hispanic or Latino		84	61.8%
No, Not Hispanic or Latino		52	38.2%
Total		136	100.0%
Not Answered		3	

About Your Child and You (continued)

Q77.1. What is your child's race? Response: White.

	Г	PSG 2018	
		N	%
Yes		107	100.0%
Total		107	100.0%
Not Answered		32	

Q77.2. What is your child's race? Response: Black or African-American.

	PSG 2018	
	N	%
Yes	0	0.0%
Total	0	100.0%
Not Answered	139	

Q77.3. What is your child's race? Response: Asian.

	PSG 2018	
	Ν	%
Yes	3	100.0%
Total	3	100.0%
Not Answered	136	

Q77.4. What is your child's race? Response: Native Hawaiian or other Pacific Islander.

	PSG 2018	
	N	%
Yes	1	100.0%
Total	1	100.0%
Not Answered	138	

Q77.5. What is your child's race? Response: American Indian or Alaska Native.

		PSG 2018	
	N		%
Yes		4	100.0%
Total		4	100.0%
Not Answered	13	35	

About Your Child and You (continued)

Q77.6. What is your child's race? Response: Other.

	PS	SG 2018
	N	%
Yes	7	100.0%
Total	7	100.0%
Not Answered	132	

Q78. What is your age?

	Ì	PSG 2018	
		N	%
Under 18		2	1.5%
18 to 24		5	3.7%
25 to 34		34	25.0%
35 to 44		52	38.2%
45 to 54		32	23.5%
55 to 64		4	2.9%
65 to 74		7	5.1%
75 or older		0	0.0%
Total		136	100.0%
Not Answered		3	

Q79. Are you male or female?

	PSG 2018	
	Ν	%
Male	19	13.7%
Female	120	86.3%
Total	139	100.0%
Not Answered	0	

Q80. What is the highest grade or level of school that you have completed?

	PSG 2018	
	N	%
8th grade or less	27	19.6%
Some high school but did not graduate	19	13.8%
High school graduate or GED	39	28.3%
Some college or 2-year degree	34	24.6%
4-year college graduate	12	8.7%
More than 4-year college degree	7	5.1%
Total	138	100.0%
Not Answered	1	

About Your Child and You (continued)

Q81. How are you related to the child?

	PSG 2	2018
	N	%
Mother or father	127	92.0%
Grandparent	7	5.1%
Aunt or uncle	1	0.7%
Older brother or sister	0	0.0%
Other relative	0	0.0%
Legal guardian	2	1.4%
Someone else	1	0.7%
Total	138	100.0%
Not Answered	1	

Q82. Did someone help you complete this survey? [NOTE: Asked in mail survey only.]

	PSG 2018	
	N	%
Yes	2	2.3%
No	85	97.7%
Total	87	100.0%
Not Answered	52	

Q83.1. How did that person help you? Response: Read the questions to me.

	P	PSG 2018	
	N	%	
Yes	1	100.0%	
Total	1	100.0%	
Not Answered	1		

Q83.2. How did that person help you? Response: Wrote down the answers I gave.

	PSG 2018	
	N	%
Yes	0	0.0%
Total	0	100.0%
Not Answered	2	

Q83.3. How did that person help you? Response: Answered the questions for me.

		PSG 2018	
	N		%
Yes		1	100.0%
Total		1	100.0%
Not Answered		1	

About Your Child and You (continued)

Q83.4. How did that person help you? Response: Translated the questions into my language.

	PSG 2018	
	N	%
Yes	1	100.0%
Total	1	100.0%
Not Answered	1	

Q83.5. How did that person help you? Response: Helped in some other way.

		PSG 2018	
	N		%
Yes		0	0.0%
Total		0	100.0%
Not Answered		2	

Q31a. In the last 6 months, how often did you have a hard time speaking with or understanding your child's personal doctor because you spoke different languages?

	PSG 2	2018
	N	%
• Never	89	94.7%
Sometimes	3	3.2%
Usually	1	1.1%
Always	1	1.1%
Total	94	100.0%
Not Answered	1	
Reporting Category	Supplemer	ntal Items
Achievement Score	97.9	1%

Access to Dental Care

Q57a. A regular dentist is one your child would go to for check-ups and cleanings or when he or she has a cavity or tooth pain. Does your child have a regular dentist?

	PSC	G 2018
	N	%
Yes	115	84.6%
No	21	15.4%
Total	136	100.0%
Not Answered	3	

Q57b. In the last 6 months, did your child go to a dentist's office or clinic for care?

	P	SG 2018
	N	%
Yes	88	64.7%
No	48	35.3%
Total	136	6 100.0%
Not Answered		3

Access to Dental Care (continued)

Q57c. In the last 6 months, how often did the dentists or dental staff explain what they were doing while treating your child?

	PSG 2018	
	N	%
Never	0	0.0%
• Sometimes	6	6.9%
● Usually	22	25.3%
Always	59	67.8%
Total	87	100.0%
Not Answered	1	
Reporting Category	Supplemental Items	
Achievement Score	93.1%	

Q57d. In the last 6 months, if your child needed to see a dentist right away because of a dental emergency, how often did he or she get to see a dentist as soon as you wanted?

	F	PSG 2018		
	N	%		
Never	1	4 21.5%		
Sometimes	1	1 16.9%		
O Usually	1	6 24.6%		
● Always	2	4 36.9%		
Did not have a dental emergency	7	2		
Total	6	5 100.0%		
Not Answered		2		
Reporting Category	Supp	Supplemental Items		
Achievement Score		61.5%		

Access to Dental Care (continued)

Q57e. Using any number from 0 to 10, where 0 is extremely difficult and 10 is extremely easy, what number would you use to rate how easy it was for you to find a dentist for your child?

]	PSG 2	2018
		Ν	%
Extremely difficult		1	0.8%
1		1	0.8%
2		0	0.0%
3		3	2.3%
4		1	0.8%
5		4	3.0%
6		5	3.8%
7		9	6.8%
8		23	17.4%
9		29	22.0%
Extremely easy		56	42.4%
Total		132	100.0%
Not Answered		7	
Reporting Category	Reporting Category Supplement		
Achievement Score		81.8	8%

Kindergarten Readiness

Q83a. Is your child between the ages of 3 and 5 years old?

	Г	PSG 2018		
		N	%	
Yes		21	15.7%	
No		113	84.3%	
Total		134	100.0%	
Not Answered		5		

Q83b. When he or she is paying attention, how often can this child follow instructions to complete a simple task?

	PSG 2018		
	N	%	
All of the time	10	47.6%	
Most of the time	9	42.9%	
Some of the time	2	9.5%	
None of the time	0	0.0%	
Total	21	100.0%	
Not Answered	0		

Kindergarten Readiness (continued)

Q83c. How often does this child play well with others?

	PSG 2	2018
	N	%
All of the time	12	60.0%
Most of the time	6	30.0%
Some of the time	2	10.0%
None of the time	0	0.0%
Total	20	100.0%
Not Answered	1	

Q83d. How often can this child calm down when excited or all wound up?

	PSG 2	2018
	N	%
All of the time	9	45.0%
Most of the time	10	50.0%
Some of the time	1	5.0%
None of the time	0	0.0%
Total	20	100.0%
Not Answered	1	

Q83e. How often does this child lose control of his or her temper when things do not go his or her way?

	PSG 2	2018
	N	%
All of the time	0	0.0%
Most of the time	2	9.5%
Some of the time	14	66.7%
None of the time	5	23.8%
Total	21	100.0%
Not Answered	0	

Q83f. In the past 6 months, were you ever asked to keep your child home from any child care or preschool because of their behavior (things like hitting, kicking, biting, tantrums or disobeying)?

	PSG 2	2018
	N	%
This child did not attend childcare or preschool	2	
No	18	100.0%
Yes - picked my child up early on one or more days	0	0.0%
Yes - kept my child home for one full day or more	0	0.0%
Yes - permanently was told my child could no longer attend	0	0.0%
Total	18	100.0%
Not Answered	1	

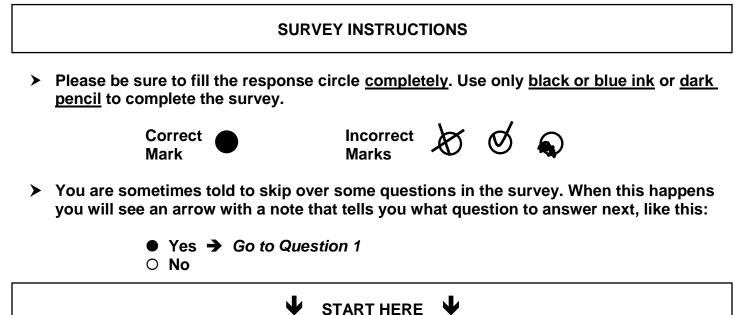




Your privacy is protected. All information that would let someone identify you or your family will be kept private. The research staff will not share your personal information with anyone without your OK.

You may choose to answer this survey or not. If you choose not to, this will not affect the benefits your child gets. You may notice a number on the cover of this survey. This number is ONLY used to let us know if you returned the survey so we don't have to send you reminders.

If you want to know more about this study, please call 1-888-506-5136 (or, for the hearing-impaired, call 1-888-631-2097).



Please answer the questions for the child listed on the envelope. Please do not answer for any other children.

1. Our records show that your child is now in the Oregon Health Plan. Is that right?

○ Yes → Go to Question 3
○ No

2. What is the name of your child's health plan? (Please print)

YOUR CHILD'S HEALTH CARE IN THE LAST 6 MONTHS

These questions ask about your child's health care. Do <u>not</u> include care your child got when he or she stayed overnight in a hospital. Do <u>not</u> include the times your child went for dental care visits.

- 3. In the last 6 months, did your child have an illness, injury, or condition that <u>needed care right away</u> in a clinic, emergency room, or doctor's office?
 - O Yes
 - No → Go to Question 5
- 4. In the last 6 months, when your child <u>needed care right away</u>, how often did your child get care as soon as he or she needed?
 - O Never
 - O Sometimes
 - O Usually
 - O Always
- 5. In the last 6 months, did you make any appointments for a <u>check-up or</u> <u>routine care</u> for your child at a doctor's office or clinic?
 - O Yes
 - No → Go to Question 7
- 6. In the last 6 months, when you made an appointment for a <u>check-up or</u> <u>routine care</u> for your child at a doctor's office or clinic, how often did you get an appointment as soon as your child needed?
 - O Never
 - O Sometimes
 - O Usually
 - O Always

- 7. In the last 6 months, <u>not</u> counting the times your child went to an emergency room, how many times did he or she go to a doctor's office or clinic to get health care?
 - None → Go to Question 16
 - O 1 time
 - 02
 - 03
 - 04
 - O 5 to 9
 - O 10 or more times
- 8. In the last 6 months, did you and your child's doctor or other health provider talk about specific things you could do to prevent illness in your child?
 - O Yes
 - O No
- 9. In the last 6 months, how often did you have your questions answered by your child's doctor or other health providers?
 - O Never
 - O Sometimes
 - O Usually
 - O Always
- 10. In the last 6 months, did you and your child's doctor or other health provider talk about starting or stopping a prescription medicine for your child?
 - O Yes
 - No → Go to Question 14
- 11. Did you and a doctor or other health provider talk about the reasons you might want your child to take a medicine?
 - O Yes
 - O No

- 12. Did you and a doctor or other health provider talk about the reasons you might <u>not</u> want your child to take a medicine?
 - O Yes
 - O No
- 13. When you talked about your child starting or stopping a prescription medicine, did a doctor or other health provider ask you what you thought was best for your child?
 - O Yes
 - O No
- 14. Using any number from 0 to 10, where 0 is the worst health care possible and 10 is the best health care possible, what number would you use to rate all your child's health care in the last 6 months?

0	0	0	0	0	0	0	0	0	0	0
0	1	2	3	4	5	6	7	8	9	10
Worst Health Best Health										alth
Са	re F	oss	ible			Car	e P	oss	ible	

- 15. In the last 6 months, how often was it easy to get the care, tests, or treatment your child needed?
 - O Never
 - O Sometimes
 - O Usually
 - O Always
- 16. Is your child now enrolled in any kind of school or daycare?
 - O Yes
 - No → Go to Question 19

- 17. In the last 6 months, did you need your child's doctor or other health provider to contact a school or daycare center about your child's health or health care?
 - O Yes
 - No → Go to Question 19
- 18. In the last 6 months, did you get the help you needed from your child's doctor or other health provider in contacting your child's school or daycare?
 - O Yes
 - O No

SPECIALIZED SERVICES

19. Special medical equipment or devices include a walker, wheelchair, nebulizer, feeding tubes, or oxygen equipment.

In the last 6 months, did you get or try to get any special medical equipment or devices for your child?

- O Yes
- No → Go to Question 22
- 20. In the last 6 months, how often was it easy to get special medical equipment or devices for your child?
 - O Never
 - O Sometimes
 - O Usually
 - O Always
- 21. Did anyone from your child's health plan, doctor's office, or clinic help you get special medical equipment or devices for your child?
 - O Yes
 - O No

- ♦
- 22. In the last 6 months, did you get or try to get special therapy such as physical, occupational, or speech therapy for your child?
 - Yes
 No → Go to Question 25
- 23. In the last 6 months, how often was it easy to get this therapy for your child?
 - O Never
 - O Sometimes
 - O Usually
 - O Always
- 24. Did anyone from your child's health plan, doctor's office, or clinic help you get this therapy for your child?
 - O Yes
 - O No
- 25. In the last 6 months, did you get or try to get treatment or counseling for your child for an emotional, developmental, or behavioral problem?
 - O Yes
 - No → Go to Question 28
- 26. In the last 6 months, how often was it easy to get this treatment or counseling for your child?
 - O Never
 - O Sometimes
 - O Usually
 - O Always
- 27. Did anyone from your child's health plan, doctor's office, or clinic help you get this treatment or counseling for your child?
 - O Yes
 - O No

- 28. In the last 6 months, did your child get care from more than one kind of health care provider or use more than one kind of health care service?
 - O Yes
 - No → Go to Question 30
- 29. In the last 6 months, did anyone from your child's health plan, doctor's office, or clinic help coordinate your child's care among these different providers or services?
 - O Yes
 - O No

YOUR CHILD'S PERSONAL DOCTOR

- 30. A personal doctor is the one your child would see if he or she needs a checkup, has a health problem or gets sick or hurt. Does your child have a personal doctor?
 - O Yes
 - No → Go to Question 45
- 31. In the last 6 months, how many times did your child visit his or her personal doctor for care?
 - None → Go to Question 41
 - O 1 time
 - 02
 - O 3
 - 04
 - O 5 to 9
 - O 10 or more times
- 31a. In the last 6 months, how often did you have a hard time speaking with or understanding your child's personal doctor because you spoke different languages?
 - O Never
 - O Sometimes
 - O UsuallyO Always

- ٠
- 32. In the last 6 months, how often did your child's personal doctor explain things about your child's health in a way that was easy to understand?
 - O Never
 - O Sometimes
 - O Usually
 - O Always
- 33. In the last 6 months, how often did your child's personal doctor listen carefully to you?
 - O Never
 - O Sometimes
 - O Usually
 - O Always
- 34. In the last 6 months, how often did your child's personal doctor show respect for what you had to say?
 - O Never
 - O Sometimes
 - O Usually
 - O Always
- 35. Is your child able to talk with doctors about his or her health care?
 - O Yes
 - No → Go to Question 37
- 36. In the last 6 months, how often did your child's personal doctor explain things in a way that was easy for <u>your</u> <u>child</u> to understand?
 - O Never
 - O Sometimes
 - O Usually
 - O Always

- 37. In the last 6 months, how often did your child's personal doctor spend enough time with your child?
 - O Never
 - O Sometimes
 - O Usually
 - O Always
- 38. In the last 6 months, did your child's personal doctor talk with you about how your child is feeling, growing, or behaving?
 - O Yes
 - O No
- 39. In the last 6 months, did your child get care from a doctor or other health provider besides his or her personal doctor?
 - O Yes
 - No → Go to Question 41
- 40. In the last 6 months, how often did your child's personal doctor seem informed and up-to-date about the care your child got from these doctors or other health providers?
 - O Never
 - O Sometimes
 - O Usually
 - O Always
- 41. Using any number from 0 to 10, where 0 is the worst personal doctor possible and 10 is the best personal doctor possible, what number would you use to rate your child's personal doctor?

0	0	0	0	0	0	0	0	0	0	0
0	1	2	3	4	5	6	7	8	9	10
Worst Personal					Best Personal					
Doctor Possible					D	octo	or P	oss	ible	

- •
- 42. Does your child have any medical, behavioral, or other health conditions that have lasted for more than <u>3</u> months?
 - O Yes

○ No → Go to Question 45

- 43. Does your child's personal doctor understand how these medical, behavioral, or other health conditions affect your child's day-to-day life?
 - O Yes
 - O No
- 44. Does your child's personal doctor understand how your child's medical, behavioral, or other health conditions affect your <u>family's</u> day-to-day life?
 - O Yes
 - O No

GETTING HEALTH CARE FROM SPECIALISTS

When you answer the next questions, do <u>not</u> include dental visits or care your child got when he or she stayed overnight in a hospital.

45. Specialists are doctors like surgeons, heart doctors, allergy doctors, skin doctors, and other doctors who specialize in one area of health care.

> In the last 6 months, did you make any appointments for your child to see a specialist?

- O Yes
- No → Go to Question 49

- 46. In the last 6 months, how often did you get an appointment for your child to see a specialist as soon as you needed?
 - O Never
 - O Sometimes
 - O Usually
 - O Always
- 47. How many specialists has your child seen in the last 6 months?
 - None → Go to Question 49
 - O 1 specialist
 - 02
 - 03
 - 04
 - O 5 or more specialists
- 48. We want to know your rating of the specialist your child saw most often in the last 6 months. Using any number from 0 to 10, where 0 is the worst specialist possible and 10 is the best specialist possible, what number would you use to rate that specialist?

0	0	0	Ο	Ο	0	0	0	0	Ο	0
0	1	2	3	4	5	6	7	8	9	10
Worst Specialist							Best	t Sp	ecia	alist
Po	ssib	le						P	ossi	ible

YOUR CHILD'S HEALTH PLAN

The next questions ask about your experience with your child's health plan.

- 49. In the last 6 months, did you get information or help from customer service at your child's health plan?
 - O Yes
 - No → Go to Question 52

- 50. In the last 6 months, how often did customer service at your child's health plan give you the information or help you needed?
 - O Never
 - O Sometimes
 - O Usually
 - O Always
- 51. In the last 6 months, how often did customer service staff at your child's health plan treat you with courtesy and respect?
 - O Never
 - O Sometimes
 - O Usually
 - O Always
- 52. In the last 6 months, did your child's health plan give you any forms to fill out?
 - O Yes
 - No → Go to Question 54
- 53. In the last 6 months, how often were the forms from your child's health plan easy to fill out?
 - O Never
 - O Sometimes
 - O Usually
 - O Always
- 54. Using any number from 0 to 10, where 0 is the worst health plan possible and 10 is the best health plan possible, what number would you use to rate your child's health plan?

0	0	0	0	0	0	0	0	0	0	0
0	1	2	3	4	5	6	7	8	9	10
Worst Health Best Healt									alth	
Pla	an P	oss	ible				Pla	n P	oss	ible

PRESCRIPTION MEDICINES

- 55. In the last 6 months, did you get or refill any prescription medicines for your child?
 - O Yes
 - No → Go to Question 57a
- 56. In the last 6 months, how often was it easy to get prescription medicines for your child through his or her health plan?
 - O Never
 - O Sometimes
 - O Usually
 - O Always
- 57. Did anyone from your child's health plan, doctor's office, or clinic help you get your child's prescription medicines?
 - O Yes
 - O No

ACCESS TO DENTAL CARE

- 57a. A regular dentist is one your child would go to for check-ups and cleanings or when he or she has a cavity or tooth pain. Does your child have a regular dentist?
 - O Yes
 - O No
- 57b. In the last 6 months, did your child go to a dentist's office or clinic for care?
 - O Yes
 - No → Go to Question 57d

- \blacklozenge
- 57c. In the last 6 months, how often did the dentists or dental staff explain what they were doing while treating your child?
 - O Never
 - O Sometimes
 - O Usually
 - O Always
- 57d. In the last 6 months, if your child needed to see a dentist right away because of a <u>dental emergency</u>, how often did he or she get to see a dentist as soon as you wanted?
 - O Never
 - O Sometimes
 - O Usually
 - O Always
 - O My child did not have a dental emergency in the last 6 months
- 57e. Using any number from 0 to 10, where 0 is extremely difficult and 10 is extremely easy, what number would you use to rate how easy it was for you to find a dentist for your child?

0	0	0	0	0	0	0	0	0	0	0
0	1	2	3	4	5	6	7	8	9	10
Extremely								Extremely		
Difficult								Easy		

ABOUT YOUR CHILD AND YOU

- 58. In general, how would you rate your child's overall health?
 - O Excellent
 - O Very good
 - O Good
 - O Fair
 - O Poor

- 59. In general, how would you rate your child's overall <u>mental or emotional</u> health?
 - O Excellent
 - O Very good
 - O Good
 - O Fair
 - O Poor
- 60. Does your child currently need or use medicine prescribed by a doctor (other than vitamins)?
 - O Yes
 - No → Go to Question 63
- 61. Is this because of any medical, behavioral, or other health condition?
 - O Yes
 - No → Go to Question 63
- 62. Is this a condition that has lasted or is expected to last for at least 12 months?
 - O Yes
 - O No
- 63. Does your child need or use more medical care, more mental health services, or more educational services than is usual for most children of the same age?
 - O Yes
 - No → Go to Question 66
- 64. Is this because of any medical, behavioral, or other health condition?
 - O Yes
 O No → Go to Question 66
- 65. Is this a condition that has lasted or is expected to last for at least 12 months?
 - O Yes O No

- 66. Is your child limited or prevented in any way in his or her ability to do the things most children of the same age can do?
 - O Yes
 - No → Go to Question 69
- 67. Is this because of any medical, behavioral, or other health condition?
 - O Yes
 - No → Go to Question 69
- 68. Is this a condition that has lasted or is expected to last for at least 12 months?
 - O Yes
 - O No
- 69. Does your child need or get special therapy such as physical, occupational, or speech therapy?
 - O Yes
 O No → Go to Question 72
- 70. Is this because of any medical,
 - behavioral, or other health condition?
 - O Yes
 - No → Go to Question 72
- 71. Is this a condition that has lasted or is expected to last for at least 12 months?
 - O Yes
 - O No
- 72. Does your child have any kind of emotional, developmental, or behavioral problem for which he or she needs or gets treatment or counseling?
 - O Yes
 - No → Go to Question 74

- 73. Has this problem lasted or is it expected to last for at least 12 months?
 - O Yes
 - O No
- 74. What is your child's age?
 - O Less than 1 year old



- 75. Is your child male or female?
 - O Male
 - O Female
- 76. Is your child of Hispanic or Latino origin or descent?
 - O Yes, Hispanic or Latino
 - O No, Not Hispanic or Latino
- 77. What is your child's race? Mark one or more.
 - O White
 - O Black or African-American
 - O Asian
 - O Native Hawaiian or other Pacific Islander
 - O American Indian or Alaska Native
 - O Other (Please print)
- 78. What is your age?
 - O Under 18
 - O 18 to 24
 - O 25 to 34
 - O 35 to 44
 - O 45 to 54
 - O 55 to 64
 - O 65 to 74
 - O 75 or older

79. Are you male or female?

- O Male
- O Female

80. What is the highest grade or level of school that you have completed?

- O 8th grade or less
- O Some high school, but did not graduate
- O High school graduate or GED
- $\ensuremath{\bigcirc}$ Some college or 2-year degree
- O 4-year college graduate
- O More than 4-year college degree

81. How are you related to the child?

- O Mother or father
- O Grandparent
- O Aunt or uncle
- O Older brother or sister
- O Other relative
- O Legal guardian
- O Someone else

82. Did someone help you complete this survey?

- Yes → Go to Question 83
- No → Go to Question 83a

83. How did that person help you? Mark one or more.

- O Read the questions to me
- O Wrote down the answers I gave
- O Answered the questions for me
- O Translated the questions into my language
- O Helped in some other way (Please print)

KINDERGARTEN READINESS

- 83a. Is your child between the ages of 3 and 5 years old?
 - Yes → Go to Question 83b
 - No → Thank you. Please return the completed survey in the postage-paid envelope.
- 83b. When he or she is paying attention, how often can this child follow instructions to complete a simple task?
 - O All of the time
 - O Most of the time
 - O Some of the time
 - O None of the time

83c. How often does this child play well with others?

- O All of the time
- O Most of the time
- O Some of the time
- O None of the time

83d. How often can this child calm down when excited or all wound up?

- O All of the time
- O Most of the time
- O Some of the time
- O None of the time
- 83e. How often does this child lose control of his or her temper when things do not go his or her way?
 - O All of the time
 - O Most of the time
 - O Some of the time
 - O None of the time

- 83f. In the past 6 months, were you ever asked to keep your child home from any child care or preschool because of their behavior (things like hitting, kicking, biting, tantrums or disobeying)?
 - O This child did not attend childcare or preschool
 - O No
 - O Yes, I was told to pick up my child early on 1 or more days
 - O Yes, I had to keep my child home for 1 full day or more
 - O Yes permanently, I was told my child could no longer attend this childcare center or preschool

THANK YOU

Thanks again for taking the time to complete this survey! Your answers are greatly appreciated.

When you are done, please use the enclosed prepaid envelope to mail the survey to:

DataStat, 3975 Research Park Drive, Ann Arbor, MI 48108

